Software Testing and Validation

Corso di Laurea in Informatica

Testing Preliminaries

Igor Melatti

Università degli Studi dell'Aquila

Dipartimento di Ingegneria e Scienze dell'Informazione e Matematica





From Formal Verification to Testing

- Main analogies: both formal verification and testing are about checking some properties of a system
 - easiest property: does the system output the correct answer for a given input?
 - other properties: does it deadlock? does it run within given deadlines?
- Main difference: formal verification requires a formal model of the system and a specification of the properties in some temporal logic
 - in some cases, the model can be automatically built (e.g., for hardware verification or bounded software verification)
- Testing requires the current version (for part of) of the actual software
 - as for the property, no need that any temporal logic is used, though it may help
 - a simulator may be used for some physical components



From Formal Verification to Testing

- Thus, testing is typically applied late in the design process
 - you need actual software, which is typically developed after architectural design and so on
 - at least for complex software projects
- However, if the software design process is well organized, testing may also be applied much early
 - e.g.: some components may be fully developed before others
 - as soon as they are developed, they may be tested
 - this is actually what it should be always done
 - the technique allowing this is called scaffolding



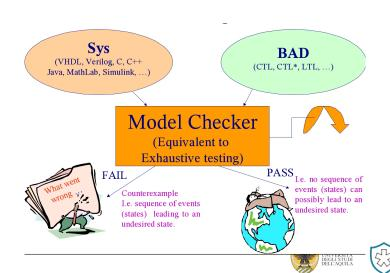


From Formal Verification to Testing

- So, no models in testing? NO!
 - you may not have a model of the system itself, but models however play an important role
 - in some cases, also a model of the system is available, why not to use it?
- Models in testing are typically used:
 - to generate inputs
 - to guide in generating inputs
 - to undestand if a testing phase is "adequate" or not
- What about algorithms?
 - no "real" algorithms are used in testing
 - forget μ -calculus or nested DFS or so on
 - though, as we will see, some algorithms may be helpful, exactly as for the models

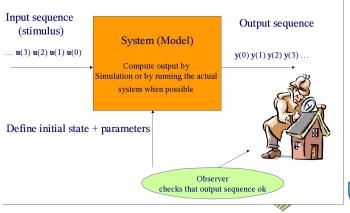


From Model Checking...



... to Testing

An approximate answer BUG HUNTING: Testing + Simulation



- No need of complex algorithms as in model checking: simply execute the system and see what happens
- Does this mean testing is easy? Obviously, NO!
- Main difficulties:
 - find a "good" subset of the possibly infinite inputs
 - which is the share of inputs you are using (coverage)?
 - "execute the system": not always straightforward (scaffolding)
 - "see what happens": to be done automatically (oracles)
 - might involve modifying the code to expose outputs/failures
 - no general tool is available
 - integrate testing within software process
 - running tests has a cost: consider project budget





- Model Checking is only performed for mission- or safety-critical systems with medium-high budget
- Testing is always performed on any software
 - from cli-based computer-science-first-year projects to airport management system
- Even more: any released version of a software must be tested
 - otherwise, CrowdStrike-like problems
 - easy to understimate the effect of a modification on a working software
 - Regression Testing





- Testing all features is typically impossible for complex projects
- \bullet For simpler projects, all features may be tested, but not at 100% coverage
 - actually, also 1% testing coverage is often too difficult to obtain
 - even if there are some particular measures for which 100% coverage may be achieved
- Priorities must be defined
 - more risky and defect-likely parts of the software must be checked first
 - strictly followed by the parts which are executed more often
 - 80/20 rule: 80% of any daily business activity is provided by 20% of the business system functions, transactions, or workflow

- Some authors distinguish between positive vs negative testing
 - positive testing: check that the software behaves as it should under "normal" conditions
 - negative testing: check that users cannot "break" the system
 - both if they are malicious: denial of service and similar issues
 - and if they are not: including apex by accident in a non-sanitized search...
- We will consider both these types of testing without further distinction





- Software related figures:
 - architects: general software "structure"
 - developers: write code
 - testers: plan, prepare and execute tests; furthermore, interpret test results
- For not-too-big projects, some or all of these figures could coincide
- For complex projects, testers should be separated from developers and/or architects
 - though they must know the corresponding skills
 - not influenced by having devised and/or implemented the system
 - the same programmer could be a developer in a project and a tester in another

- Skills of a software engineer specialized in testing:
 - planning tests: deciding priorities and dependencies
 - from the plan, devise actual test cases
 - run the test cases and collect the results
 - interpret test results, which could update the plan
- In a testing team, such capabilities could be properly mixed





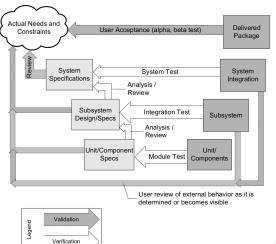
Testing Timeline

- Let us consider complex projects: the following types of testing can be performed
 - unit testing: test simple functions/classes/processes first
 - integration testing: put some meaningful subsets of functions/classes/processes together and test them
 - system testing: test the whole system
 - last step of integration...
 - acceptance testing (validation): test the whole system with the final users
 - regression testing: how to re-test the system when new releases are issued
 - o code (and possibly specifications) is modified





Testing Timeline









Testing Timeline

- Some of these steps may be deleted
 - for cli-based computer-science-first-year projects, unit testing is enough
 - for medium-size projects, integration testing and system testing may coincide
 - for a personal software, validation is straightforward as developers and final users coincide
- Not necessarily in cascade
 - errors discovered in later steps typically cause earlier steps to be re-run
 - sometimes not only re-running, but also devising new inputs could be required
- If errors are discovered, developers have to fix them; then, re-run testing

Testing Main Techniques

- Two main overall methodologies:
 - functional testing: tester knows specs but not the code
 - also known as black-box testing
 - structural testing: tester exploits code knowledge
 - also known as white-box testing
 - includes data-flow testing
- Two other methodologies
 - static testing: code may not exist, look at documentation only
 - mainly done through model checking
 - but also prototyping may be used
 - performance testing: needs actual code
- Applicable to all types of testing, from unit to acceptance



Testing Main Techniques

- Orthogonal and/or auxiliary techniques:
 - combinatorial testing
 - given some values for single inputs, obtain a full input
 - model-based testing
 - extract inputs from models of software
 - special case: fault-based testing
 - test execution: not always straightforward
- Applicable to nearly all testing of the previous slide





- Testing is not only for software: nearly all products must be tested before being sold
 - i.e., stressed in a controlled environment
- Typically, the testing phase is standardized for a given product
 - always repeated for some randomly chosen instance of the product
 - e.g., take a smartphone from a selling pack and drop it from 10m
- For products which are not built in series, testing must be individual
 - race cars, houses, etc.
- Of course, some guidelines may be available
 - e.g., testing of houses in a seismic environment





Basic Notions on Software Testing

- Software is among the most difficult things to be checked
 - it is virtually always "customized", thus each software needs its own testing phase
- There are guidelines, some of which will be covered in this course
- Some difficulties:
 - only errors presence can be proved
 - cost
 - it is easy to make some simple tests
 - it may be enough for very-non-critical software
 - for most software, a tradeoff is needed between testing cost and software criticality





Basic Notions on Software Testing

- Some difficulties (continued):
 - non-linearity
 - if you successfully test an elevator to be able to carry 1000 kg, then it will be ok with 900 kg or less
 - if you successfully test a sorting procedure with 1000 elements, it may fail with 2 elements
 - if you make a small modification to a pair of glasses, you do not need to run full design test from scratch
 - if you make a small modification to a software (e.g., a security update), it may cause some failure in other previously tested parts of the software
 - recall the CrowdStrike vulnerability...





Six Principles for Testing (and Verification)

- The following principles characterize the Testing and Validation as an activity of its own:
 - partition, visibility, feedback
 - nothing new: also other engineering activities may use this
 - sensitivity, redundancy, restriction
 - specific for testing and validation





Six Principles for Testing (and Verification)

Sensitivity

- problem: many errors may not be "observable"
- e.g., a buffer overflow in C/C++ may or may not cause a failure in the running process
- sensitivity asks that errors or faults in the software always result in observable failures
- especially hits in code design/implementation: add assertions or similar code fragments
 - or use languages with dynamic checks such that Java, Python or Rust
- as for verification, model checking is actually more suited for sensitivity
- also manual code inspection may be used








Sensitivity Example

```
* Worse than broken: Are you feeling lucky?
     #include < assert.h>
       char before[] = "=Before=";
       char middle[] = "Middle";
       char after[] = "=After=";
10
    void show() {
       printf("%s\n%s\n%s\n", before, middle, after);
13
14
     void stringCopy(char *target, const char *source, int howBig);
    int main(int argc, char *argv) {
18
       show():
       strcpy(middle, "Muddled"); /* Fault, but may not fail */
20
       show():
21
       strncpy(middle, "Muddled", sizeof(middle)); /* Fault, may not fail */
22
23
       stringCopy(middle, "Muddled", sizeof(middle)); /* Guaranteed to fail */
24
       show():
25
26
    /* Sensitive version of strncpy; can be counted on to fail
     * in an observable way EVERY time the source is too large
     * for the target, unlike the standard strncpy or strcpy.
30
    void stringCopy(char *target, const char *source, int howBig) {
       assert(strlen(source) < howBig);
33
       strcpy(target, source);
34
```







Six Principles for Testing (and Verification)

Redundancy

- in a broad sense: having some behavior that depend on something other
- you declare an 'intent", so we can test if the intent is fulfilled
- typed languages are a type of redundancy by intent
 - e.g., you declare something to be integer and you can raise an error if instead there is a float
- as for actual testing: check if an implementation is ok w.r.t. its specification is actually a type of redundancy
- specifications should be written so as to ease automatic testing or manual inspection





Six Principles for Testing (and Verification)

Restriction

- your desired property is too difficult to attain?
- restrict it, i.e., try with something easier
 - but however meaningful
- e.g.: too difficult to check that a variable is always initialized, then check if there exist the possibility that it may be uninitialized



Restriction Example

```
/** A trivial method with a potentially uninitialized variable.
           * Maybe someCondition(0) is always true, and therefore k is
           * always initialized before use ... but it's impossible, in
           * general, to know for sure. Java rejects the method.
          static void questionable() {
               int k:
               for (int i=0; i < 10; ++i) {
                   if (someCondition(i)) {
                         k = 0:
10
                    } else {
11
12
                         k += i;
13
14
               System.out.println(k);
15
16
17
```





Six Principles for Testing (and Verification)

Partition

- divide and conquer (divide et impera)
- decompose the problem to be tested
- the very fact that many different testing techniques exists, and may be employed on the same software, it is a matter of partition
 - unit testing, functional testing, structural testing...
- also making a model of the system is a partitioning technique
 - from "does this software satisfy my property?" ...
 - to "does this model satisfy my property?" and "does this model faithfully represent the software?"





Six Principles for Testing (and Verification)

Visibility


- very similar to sensitivity, but with focus on input rather than output
- again, mainly a design issue to ease testing
- typical example: base program information on textual files rather than binary files
 - low performance degradation, but much better readability and capability of testing
- e.g., HTTP exchange information as text
- e.g., Unix-based OSs use text files for configuration

Feedback

learn to build better testing phase from previous testing phase







- Not "process" in the sense of operating systems: "software process" is the whole set of activities needed to develop a high-quality software for some specific problem
 - software process contains: requirement analysis and specification, software design, implementation, validation and verification
 - organized in many ways
- Testing (and verification in general) cannot be simply done at the end









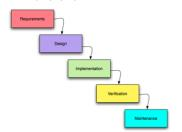
- Not "process" in the sense of operating systems: "software process" is the whole set of activities needed to develop a high-quality software for some specific problem
 - software process contains: requirement analysis and specification, software design, implementation, validation and verification
 - organized in many ways
- Testing (and verification in general) cannot be simply done at the end







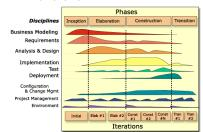
- Not "process" in the sense of operating systems: "software process" is the whole set of activities needed to develop a high-quality software for some specific problem
 - software process contains: requirement analysis and specification, software design, implementation, validation and verification
 - organized in many ways
- Testing (and verification in general) cannot be simply done at the end







- Not "process" in the sense of operating systems: "software process" is the whole set of activities needed to develop a high-quality software for some specific problem
 - software process contains: requirement analysis and specification, software design, implementation, validation and verification
 - organized in many ways
- Testing (and verification in general) cannot be simply done at the end







Completeness important class of faults are suitably targeted

- "important" depends on what you are building
- \bullet e.g., if C/C++ is used, beware of memory leaks

Timeliness discover errors as soon as possible

- error in coding revealed at unit testing OK
- error in coding revealed at system integration BAD
- error in coding discovered by final user VERY BAD
- error in the system specifications discovered in system acceptance test CATASTROPHE

Cost effectiveness achieve completeness and timeliness within budget

on the whole process: do not repeat heavy tasks because of errors



Software Quality Through Testing

- Process visibility: progress must be easily detectable
- This entails that quality goals must be clearly stated and refined
- Goals are measured on software product qualities, which may be:
 - internal: only visible to the software developers and designers
 - e.g.: maintainability, reusability, traceability
 - external: also visible to final users
 - e.g.: throughput, latency, usability
 - summing up, either dependability or usefulness goals
 - dependability: does it have (functional) faults?
 - usefulness: provided it is dependable, does it have other (typically non-functional) faults?
 - e.g.: bad user interface, software is too slowertc





Software Dependability

- Simplest dependability property: correctness
 - all behaviors of the software are as specified
- Reliability: statistical approximation of correctness
 - if not all behaviors are ok, then at least, e.g., 90% of them are
 - often specified w.r.t. a particular usage profile
 - the same program can be more or less reliable depending on how it is used
 - a possible formal definition: percentage of successful operations in a given period $\frac{100|S|}{|S|+|F|}$
 - S is the set of all operations which succeed in the given period





Software Reliability: Other Possibile Definitions

- Availability: reliability w.r.t. failures duration is important
 - may be defined as $100 \frac{u}{u+d}$
 - u: software is up and accepting requests
 - d: software is down and not accepting requests
 - ullet typically, u+d=1 day, or 1 week
- MTBF: Mean Time Between Failures
 - may be defined as $\frac{1}{|F|} \sum_{f \in F} |f|$
 - F is the set of all failures in the given period (1 day, 1 week...)
 - for a failure $f \in F$, |f| is the duration, i.e., time required for fixing f
 - more detailed than availability: e.g., it distinguishes from 30 failures of 1 minute and 1 failure of 30 minutes





Software Dependability

- Robustness: correct and reliable only within some defined operational limits
 - if there is a failure only because of a 100x load, the system is however robust
- Safety: nothing bad occurs
 - of course, must be defined w.r.t. some property
 - e.g.: there is never more than one process in the critical section
 - broader sense than what we have defined in model checking
 - essentially, it is any property you can specify, so also liveness and neither liveness nor safety



